# 2025年4月入学

April Admission for 2025

# 大学院保健学研究科保健学専攻 博士前期課程(修士課程)

Graduate School of Health Sciences (Master's Program)

# 学生募集要項

**Application Guidelines** 



#### 【群馬大学志願者の入学検定料免除について】

群馬大学では、東日本大震災及び風水害等の災害に罹災した志願者の進学の機会を支援する観点から、特別措置として検定料の全額を免除します。

免除の対象となる災害及び被災地域など、免除に関する詳細については、本学のホームページを御覧ください。

[Exemption from the entrance examination fee for Gunma University applicants]

Gunma University takes the special measures of fully exempting from the entrance examination fee to provide an opportunity to get university education for university applicants who are suffering from the Great East Japan Earthquake and other natural disasters damages caused by wind, flood, and so on.

Please refer to our website for more information such as damages and affected areas qualified to exemption.

# 目 次 Table of Contents

$\bigcirc$	群馬力	て学の教育ポリシー(大学院)	1
$\bigcirc$	保健学	<sup>2</sup> 研究科保健学専攻博士前期課程(修士課程)	
	教育	すポリシー	1
	1	募集人員	2
	2	出願資格	2
	3	出願資格の審査	3
	4	出願受付	4
	5	出願手続	4
	6	障がい等のある入学志願者との事前相談について	6
	7	入学者選抜方法	7
	8	試験実施日時及び場所	7
	9	各試験科目の出題意図	8
	10	受験に際しての注意事項	9
	11	合格者発表	9
	12	入学手続	9
	13	追加合格	10
	14	入学料免除・徴収猶予及び授業料免除・徴収猶予	11
	15	奨学金	11
	16	教育方法の特例	11
	17	長期履修学生制度	11
	18	入試情報の開示	12
	19	入学志願者の個人情報保護	12
$\bigcirc$	群馬力	大学大学院 検定料払込方法	13
$\bigcirc$	概要		14
$\bigcirc$	特別研	研究担当教員及び主な研究課題(博士前期課程)······	15
$\bigcirc$	所在地	也及び交通案内	21
$\bigcirc$	出願書	<b>計</b> 類	

Admi	ssion Policy of Gunma University Graduate School	23
Admi	ssion Policy of Gunma University The Graduate	
Sch	· · · · · · · · · · · · · · · · · · ·	23
1		24
2	FF 8 3	24
3		25
4	i ipplication period	26
5	Application procedures	26
6	Preliminary Consultation for Applicants with Disabilities etc	30
7	boloculon inclined	31
8		31
9		31
10	Dain mon detions	33
11		33
12	rumssion roccutres	33
13	Additional Admission	34
14	Exemption and Postponement of Admission Fee and	
		35
15	Constant Simp	35
16		35
17		35
18	Information disclosure about entrance examination	35
19	Protection of the Personal Information of	
	1 19911001100 101 1 101111001011	36
		38
		39
		40
	on to damia emversity (Showa Campus)	45
Appli	cation Forms	
	Admi Sch 1 2 3 4 5 6 7 8 9 10 11 12 13 14 15 16 17 18 19 GUNN at C Super Acces	1 Number of students recruited 2 Application eligibility 3 Screening of application eligibility 4 Application period 5 Application procedures 6 Preliminary Consultation for Applicants with Disabilities etc. 7 Selection method 8 Examination date and venue 9 The aim of each examination subject 10 Exam Instructions 11 Announcement of Successful Applicants 12 Admission Procedures 13 Additional Admission 14 Exemption and Postponement of Admission Fee and Tuition Fee Payment 15 Scholarship 16 Special measures for educational method 17 System for long-term degree completion 18 Information disclosure about entrance examination 19 Protection of the Personal Information of

 $\ensuremath{\mbox{\%}}$  All the dates noted in this application guidelines are Japan Standard Time (JST).

## Admission Policy of Gunma University Graduate School

Admission policy

 $\sim$  We seek the following applicants  $\sim$ 

We seek applicants who have academic skills and capabilities required by the graduate schools or institutes according to their programs or specialties. Applicants should be motivated to contribute to the development of society through research and practice.

# Admission Policy of Gunma University The Graduate School of Health Sciences (Master's Program)

### Our Master's Program is recruiting for the following applicants.

<Objectives of human resource development>

- 1. People who understand holistic medicine and have sophisticated expertise and skills.
- 2. People who have the basic literacy to practice education and researches in the specialized field.
- 3. People who can engage in community-based activities as health care/welfare professionals.
- 4. People who can engage in international health care and welfare activities.

<Capabilities and qualities required for enrolled students>

- 1. People who have required bachelor's level of knowledge and skills for studying master's program.
- 2. People who have logical thinking, communication skills, and language skills which are required for research activities.
- 3. People who are willing to contribute to society as highly-skilled professionals in the fields of health care and welfare.
- 4. People who strive to proceed to study in doctoral program (Ph.D.) of the Health Sciences course after finishing the master's program and aspire to be health sciences' researchers, educators, or highly-skilled professionals.

#### <Basic policy for selecting enrollment>

This major will conduct the following entrance examinations for selecting students with the grounding listed above and make a comprehensive judgment by the results of the essay, foreign language (English), oral examination, transcript, study plan, and application documents.

• General entrance examination, Entrance examination for working people

The academic ability test (essay and foreign language) will be imposed to evaluate "general knowledge and thoughts of the health and medical care" and "ability to read and comprehend literature in English" (Capabilities and qualities required for enrolled students 1, 2). Moreover, an oral examination will be imposed to evaluate "specialized knowledge, research ability and research plan, and the aptitude and motivation as a researcher or a professional with advanced expertise" (Capabilities and qualities required for enrolled students 1-4). Furthermore, the application documents will be added for a comprehensive judgment.

O Entrance examination for international students

The foreign language (English) examination will be imposed to evaluate "ability to read and comprehended literature in English" (Capabilities and qualities required for enrolled students 2). Moreover, the oral examination will be imposed to evaluate "specialized knowledge, research ability and research plan, and the aptitude and motivation as a researcher or a professional with advanced expertise" (Capabilities and qualities required for enrolled students 1-4). Furthermore, the application documents will be added for a comprehensive judgment.

#### 1 Number of students recruited

Major	Unit	Number of students recruited
Health Sciences	Unit of Fundamental Health Sciences Unit of Applied Health Sciences Unit of International and Community Health Sciences	} 50

- (Note 1) The number of students recruited includes the students admitted through the entrance examinations for working people and international students.
- (Note 2) The number of students recruited includes two of the five openings in Social Health Medicine Program, Interfaculty Initiative of Public Health.
- (Note 3) Contact the supervisor (see pages 40-44) prior to the application and make sure to consult him/her on what you would like to study after admission.
  - When you are not able to contact the supervisor, please contact the Admission section, see page 30 (1)

    A person with a job or who will have on and after April 1, 2025 must apply for the Examination for
- (Note 4) A person with a job or who will have on and after April 1, 2025 must apply for the Examination for working people.

#### 2 Application eligibility

#### (1) General entrance examination

Applicants need to fall under any of the following provisions.

- 1) A person who has graduated or is expected to graduate from a university by March 2025.
- 2) A person who has been conferred or is expected to be conferred a bachelor's degree by March 2025 under the provisions of Article No. 104-7 of the School Education Act (Act No. 26 of 1947).
- 3) A person who has completed or is expected to complete a 16-year course of school education in a foreign country by March 2025.
- 4) A person who has completed or is expected to complete a 16-year course of foreign school education by taking class subjects in Japan through correspondence courses run by the foreign country concerned by March 2025.
- 5) A person who has completed or is expected to complete a foreign country's university course at an educational institution in Japan (limited to the person who has completed a 16-year course of the said foreign school education) which is designated as having a foreign university's curriculum in the said foreign country's education system and separately designated by the Minister of Education, Culture, Sports, Science and Technology by March 2025.
- 6) A person who has completed three or more years of study at a foreign university, or at a foreign educational institution (including a person who, while residing in Japan, has completed the program of education provided by a foreign university or foreign educational institution through correspondence or distance education courses), and who received or is expected to be conferred a degree certificate by March 2025 that is recognized by the Japanese Ministry of Education, Culture, Sports, Science and Technology.
- 7) A person who has completed or is expected to complete a specialized course separately designated by the Minister of Education, Culture, Sports, Science and Technology at a vocational school on or after the date specified by the Minister of Education, Culture, Sports, Science and Technology (limited to a vocational school with a school term of four years or more that meets the other standards specified by the Minister of Education, Culture, Sports, Science and Technology). or to be awarded by March 2025.
- 8) A person designated by the Minister of Education, Culture, Sports, Science and Technology (Notification No.5 of the Ministry of Education, 1953).
- 9) A person who entered a graduate school other than our Graduate School based on the

- provisions of Article 102-2 of the School Education Act (Act No. 26 of 1947) and who has been recognized by our Graduate School as having academic abilities appropriate for receiving graduate school education.
- 10) A person who has been recognized by our Graduate School as having academic abilities equivalent or superior to those of a person who has graduated from a university based on the results of the individual examination of the applicant's qualifications, and who will be 22 years of age by March 31, 2025.
- 11) A person who has been enrolled in a university for 3 years or more by March 2025 (including an equivalent person specified by the Minister of Education, Culture, Sports and Technology), and who has been recognized by Gunma University as having acquired the required units with excellent results.

#### (2) Entrance examination for working people

Applicants who fall under any of provisions for General entrance examination listed above and meet the following conditions ① and ②, and also satisfies the ③ or ④ below.

- ① A person who reach the age of 22 by March 31, 2025.
- ② A person who have work experience of a total of at least one year or more.
- ③ A person with a job and continues to work on and after April 1, 2025.
- ④ A person who will have a job on and after April 1, 2025.

#### (3) Entrance examination for international students

Foreign people without Japanese citizenship are permitted to apply for the entrance examination when they have or are expected to have a status of residence which is not interfering with university admission, and have not obtained permanent residency in Japan and fall under any one of the application eligibilities for general entrance examination.

#### 3 Screening of application eligibility

(1) A person who intends to apply under the provisions of the applicant eligibility 9) and 10) must satisfy the screening requirements for admission to our Graduate School before applying under the following conditions, while only those who have proven to have met the Qualifications for Application can apply.

In the screening, we will focus on evaluating whether the applicant has the basic academic ability to receive education in the preferred unit or specialized research field and whether he/she has academic ability equivalent or superior to that of a university graduate. We will make a comprehensive judgment on each applicant based on his/her conference presentations and paper presentations as the first author in the health, medical, and welfare fields, or having the qualifications recognized by various occupational fields and academic societies. If necessary, an interview will also be conducted.

The result of the qualification screening will be notified to each applicant by July 25 (Thu.), 2024.

A. Deadline for application

Due not later than July 1 (Mon.), 2024.

- B. Application documents
- ① In the case of the screening concerning Qualifications for Application (9):
  - I Application for the screening of admission qualifications (The form attached to our admission guidelines must be used. [Form-7]) \*Duplex printing required.
  - II Academic transcript (All semester's examination results and the document showing the curriculum of the faculty (e.g. syllabus))
  - II Certificate of student status (issued by the president of the university (graduate school) you are enrolled in along with the date of your entrance). If you completed or quit the graduate

- school, submit the document with the date of your entrance (e.g. the transcript from the graduate school).
- IV Research achievements or other significant achievements, if any. (theses, conference abstracts, etc.)
- ② In the case of the screening concerning Qualifications for Application (10):
  - I Application for the screening of admission requirements (The form attached to our admission guidelines must be used. [Form-7]) \*Duplex printing required.
  - II Report on Research or work, etc. (The form attached to our admission guidelines must be used. [Form-8])
  - II Research achievements or other significant achievements, if any. (theses, conference abstracts, etc.)
  - IV Graduation Certificate or Completion Certificate issued by the final educational institution (including a junior college, an advanced vocational school, or a vocational school, etc.) from which the applicant graduated.
  - V Academic transcript issued by the final educational institution (including a junior college, an advanced vocational school, or a vocational school, etc.) from which the applicant graduated.
- C. Application documents should be sent to:
  - Admissions Section, Educational Affairs Office, Administration Division, Showa Campus of Gunma University, 3-39-22 Showa-machi, Maebashi City, Gunma 371-8511, JAPAN TEL. +81-27-220-7797
- (2) A person who intends to apply under the provisions of Qualifications for Application (11) must inquire at the office described in (1)-C before applying.

#### 4 Application period

Application documents must arrive during the period from July 26 (Fri.), 2024 to August 1 (Thu.), 2024 by mail.

Bringing application documents in person or by proxy is not acceptable.

(Note) No application documents are accepted after the application period. Applicants need to send the application documents with full liability of the necessary days for mail delivery.

#### 5 Application procedures

Please send all application forms in an envelope that accommodates A4 size documents by **simple** registered express mail.

(Application documents) (those written in a foreign language other than English need to come with the English or Japanese version.)

	Documents	Applicants concerned	Outline
1	Application Form and Curriculum Vitae [Form-1]	All applicants	Use our prescribed form on duplex printing.  A prescribed photo needs to be attached to the application for admission.  Applicants who have graduated or will graduate from a foreign school need to complete the curriculum vitae on the reverse side.
2	Statement of Purpose [Form-2]	International student entrance exam	A statement written by the applicant describing reasons for the application the Graduate School of Health Sciences (Master's Program), Gunma University (The number of characters is not limited.) Duplex printing required.

	Documents	Applicants concerned	Outline
3	Examination fee JPY 30,000  * If you are a Japanese Government (MEXT) Scholarship student at the time of application, you don't need to pay the examination fee. If applicable, please submit documents proving that you are a Japanese Government	All applicants	Please select one from the following three payment methods.  1. Payment at a convenience store (ensure that you have a personal computer or cell phone nearby).  (1) Refer to the page 39 when you pay at a convenience store. Payment commissions must be borne by the person who pays the fees.  (2) After the payment, receive the "Application Fee Statement", detach the "Certificate of Payment" (receipt) portion from it, and paste it on the prescribed place in the "Sheet for Certificate of Transfer Receipt" [Form-6].  (3) Payment period: July 16 (Tue.), 2024 to 3:00 p.m. (Japan time) on August 1 (Thu.), 2024.  When you make payment via the web site, you have to pay at least 30 minutes before the end of the payment period.
	(MEXT) Scholarship student.		<ol> <li>Payment by credit card (ensure that you have a personal computer or cell phone connected to a printer with A4 paper nearby).</li> <li>Refer to the page 39 when you pay by credit card. Payment commissions must be borne by the person who pays the fees.</li> <li>After the payment, print the "Application Fee Statement", detach the "Certificate of Payment" (receipt) portion from it, and paste it on the prescribed place in the "Sheet for Certificate of Transfer Receipt" [Form-6].</li> <li>Payment period: July 16 (Tue.), 2024 to 3:00 p.m. (Japan time) on August 1 (Thu.), 2024.</li> <li>Online payment from abroad</li> </ol>
			Gunma University has partnered with the international payment service "Flywire" for educational institutions. With options such as credit card or bank transfer, you can make payments from overseas.  (1) Please access the following URLs and proceed with the
			payment process  gu-application.flywire.com
			Ensure you select "Gunma University - Application fee" Before using the service, please check Flywire's website.  [Flywire website: https://www.flywire.com]  If you have any questions, please contact the support desk.  [Flywire support desk: https://help.flywire.com]
			(2) Paste a copy of your payment receipt on the prescribed place in the "Sheet for Certificate of Transfer Receipt [Form-6]". In addition, please note that, if an excess or a deficiency arises in amount of remittance, the application will not be processed.
			(3) Period for Accepting Payment: July 16th, 2024 to 3:00 p.m. (Japan time) on August 1st, 2024.
			【Concerning the refund of the entrance examination fee 】  ※ In principle, the entrance examination fee will not be refunded, except in the following cases, according to the designated procedures:

Documents	Applicants concerned	Outline
3 Examination fee		<ul> <li>① When an application is not made after paying the entrance examination fee.</li> <li>② When the entrance examination fee is paid twice, or the stipulated amount is accidentally exceeded.</li> <li>③ When the application documents are not accepted on submission. Please send the declaration form in which the following details are provided to the Admissions Section in the Showa campus of Gunma University. We will refund the entrance examination fee later. Declaration for claiming back the Entrance Examination Fee (Master's Program)  1. The reason for claiming back the fee 2. Name 3. Postal Code, Current Address 4. Phone Number and/or E-mail Address Address for sending the declaration form: Admissions Section, Educational Affairs Office, Administration Division, Showa Campus of Gunma University, 3-39-22 Showa-machi, Maebashi City, Gunma 371-8511, JAPAN</li> <li>※ If an applicant is receiving the Japanese Government (MEXT) Scholarship at the time of application, the examination fee payment is not required. Please submit the document certifying the recipient of the scholarship.</li> <li>※ Any processing fees will be deducted from the amount to be refunded.</li> <li>For inquiries regarding the refund of the entrance examination fees, please contact: Admissions Section, Educational Affairs Office, Administration Division, Showa Campus of Gunma University TEL. +81-27-220-7797</li> </ul>
		[Exemption from entrance examination fee]  **Applicants who suffered from the Great East Japan Earthquake and disaster from storm and flood will be exempted from the total amount of the examination fee as special measures.  (Eligible applicants for exemption from entrance examination fee)  1. Special measures for the Great East Japan Earthquake (1) The applicants who suffered in the areas where the Disaster Relief Act in the Great East Japan Earthquake has been applied, and who fall under any of the following categories:  ① Applicants whose houses, which are owned by payers of school expenses, were completely destroyed, largely half-destroyed, partially destroyed, or washed away.  ② Applicants whose payers of school expenses are dead or missing.  (2) Applicants whose payers of school expenses have recognized that their domiciles were designated as warning areas, deliberate evacuation areas, areas where it is expected that the residents have difficulties in returning for a long time, areas in which the residents are not permitted to live, and areas in which evacuation orders are ready to be lifted due to the Fukushima Daiichi nuclear disaster.

	Documents	Applicants concerned	Outline
3	Examination fee		<ol> <li>Special measures for the disaster from storm and flood         <ol> <li>The applicants who suffered in the areas where the Disaster Relief Act in the disaster from storm and flood within one year before the application period has been applied, and who fall under any of the following categories.</li> <li>Applicants whose houses, which are owned by payers of school expenses, were completely destroyed, largely destroyed, partially destroyed, or washed away.</li> </ol> </li> <li>Applicants whose payers of school expenses are dead or missing.</li> <li>For further information or inquiries, please contact:         <ol> <li>Admissions Office, Educational Division, Gunma University TEL. +81-27-220-7149</li> </ol> </li> </ol>
4	Sheet for Certificate of Examination Fee Payment [Form-6]	All applicants	Fill out our prescribed form. Paste the "Certificate of Payment" or "Certificate of Transfer Receipt" in the space provided.
5	Examination Admission ticket /Photograph Verification Card [Form-3,4]	All applicants	Fill out our prescribed form. A designated photo needs to be attached to the photograph Verification card.
6	Certificate of (expected) graduation or completion	Applicants meeting the foregoing application eligibility 1),3),4),5),6),7) or 8)	The certificate needs to be issued by president of the school you graduated or will graduate.  Submission of the certificate is not required for an applicant who graduated or will graduate from School of Medicine, Gunma University.
7	Certificate of bachelor's degree (or certificate of application acceptance for degree conferral)	Applicants who meet the foregoing application eligibility 2)	The certificate needs to be prepared by the issuing institution of the degree.  The academic transcript, which was the basis for granting of the degree, needs to be attached.  In substitution for the degree certificate, prospective degree recipients should submit a certificate of application acceptance for degree conferral and all transcripts and other certificates related to the degree conferral application.
8	Certificate of some degree equivalent to a bachelor's degree	Applicants who meet the foregoing application eligibility 6)	Diploma granted by a relevant foreign school or other documents.
9	Academic transcript	All applicants	The certificate needs to be issued by president of the school you graduated or will graduate.  (Note) Submission of the certificate is not required for applicants with the certification meeting the application eligibility 9) or 10), or who graduated or will graduate from School of Medicine, Gunma University.
10	Applicant's study plan [Form-5]	All applicants	Fill out our prescribed form.
11	Name and Address Card [Form-9]	All applicants	Fill out our prescribed form.
12	Certificate of application eligibility (photocopy acceptable)	Applicants who meet the foregoing application eligibility 9),10)	Applicants who have undergone the pre-admission screening need to submit the proof of the application eligibility.
13	Self-addressed envelope(larger than 120mm × 235mm)	All applicants	A self-addressed envelope with the applicant's name, address, postal code, and for ¥344 (JPY344) stamped. In addition, an applicant from overseas is not required to submit it.

	Documents	Applicants concerned	Outline
14	Confirmation of nationality and residence status	Applicant who is foreign national	The documents verifying your nationality and resident status are required to be submitted. The required documents should be; "A copy of the residence certificate without an individual number issued by municipal head but with a nationality, resident status, and period of stay" or "A passport copy on which page includes name, nationality, resident status, and period of stay". An applicant who is expected to obtain a resident status needs to submit the acquisition proof to the Admissions Section immediately after obtaining the residence status.
15	The official score of TOEFL,TOEIC Listening & Reading Test (open test) issued by ETS or IELTS (Academic Module)	Applicants using the alternative to foreign language examination	Applicants who would like to use TOEFL, TOEIC Listening & Reading Test (open test) or IELTS (Academic Module) as a substitute for foreign language (English) test need to submit any score report of the said tests.  The score should be the original sent to the applicant (issued after September 2021). The photocopied score is not acceptable. The original shall be returned with the examination admission ticket.

- Note 1 When your former name is used in each certificate, an official document (family register, etc.) to prove the relation between your current name and former name must be attached.
- Note 2 Any change in the contents of the application documents is not acceptable after acceptance of the application documents.
- Note 3 The accepted application documents are not to be returned for any reason whatsoever.
- Note 4 Should the matters described in the application documents not agree with the facts, successful applicants may be revoked.
- Note 5 If necessary, we may ask submission of the documents other than the above to confirm the application eligibility.

#### (1) Mailing Address

Admissions Section, Educational Affairs Office, Administration Division, Showa Campus of Gunma University,

3-39-22 Showa-machi, Maebashi City, Gunma 371-8511, JAPAN

TEL. +81-27-220-7797

E-mail: kk-mgakumu5@ml.gunma-u.ac.jp

(2) About examination admission ticket

After receipt of application documents and completion of office processing, we will send the examination admission tickets to applicants. If the Examination Admission Ticket has not been delivered to you by August 23 (Fri.), 2024, please contact the above (1) address for application.

#### 6 Preliminary Consultation for Applicants with Disabilities etc.

Gunma University provides academic support to students with disabilities, etc.

If you are disabled, and require special consideration in your studies and examinations, please consult with our university prior to your application.

#### (1) When to consult:

As the due date for consultation is July 1 (Mon.), 2024, please consult as soon as possible.

Please note that we may not be able to accommodate consultation after the deadline.

#### (2) How to consult:

Please submit a consultation document (its format is optional) by attaching the required documents including a doctor's certificate.

Where necessary, an interview with the persons concerned with the school from which an applicant graduated, or their family, etc. who can speak for the applicant or their position, is conducted in our university.

#### (3) Consultation document should be sent to:

Admissions Section, Educational Affairs Office, Administration Division, Showa Campus of Gunma University,

#### 7 Selection method

We comprehensively evaluate the results of the achievement test and oral examination, and the academic transcript of the applicant and the application documents such as the outline of the applicant's preferred study.

#### < International Student Entrance Exam>

We comprehensively evaluate the total results of the foreign language (English) examination, the oral examination, and screening of the documents (reason for applying for our school, the outline of the preferred study, etc.).

#### 8 Examination date and venue

#### (1) Examination date

		Subjects			
Examination type	date	Essay	Foreign language (English)	Oral examination	
General Examination Examination for working people	September 8 (Sun.), 2024	9:20 a.m 10:20 a.m.	11:00 a.m 12:00 p.m.	2:00 p.m 5:00 p.m.	
International Student Entrance Exam	September 8 (Sun.), 2024		11:00 a.m 12:00 p.m.	2:00 p.m 5:00 p.m. Please refer to P32, International Student Entrance Exam, Oral examination.	

<sup>\*</sup> Applicants have to be seated 20 minutes before the start time of each examination for taking the instructions.

Applicants of International Students are able to choose for taking the examination of Foreign Language (English) in English. Those who would like to take it in English need to contact to the below by 5:00p.m. (Japan time) on July 1 (Mon.), 2024.

"Admissions Section, Educational Affairs Office TEL: +81-27-220-7797 E-mail: kk-mgakumu5@ml.gunma-u.ac.jp"

(2) Appointed time for gathering and entering the examination room General Examination and Examination for working people: Not later than 8:50 a.m.

Entrance Examination for International students: Not later than 10:30 a.m.

\* Applicants who will submit the English test score report such as TOEFL and only take the oral examination must arrive no later than 12:40 p.m.

#### (3) Test Venue

The Graduate School of Health Sciences, Gunma University (see the Location Map on page 45 for details)

#### 9 The aim of each examination subject

Essay ····· The examination measures your general knowledge about health science and medical science.

Foreign language (English)······ The examination measures your reading comprehension of the English literature.

Oral examination ······ The oral examination asks specialized knowledge, research capability and study plan of each applicant individually to evaluate the adequacy and motivation as researcher or professional with a high level of expertise.

# (1) General entrance examination and Examination for working people Foreign language (English) examination

① A written test of foreign language (English) can be substituted by submitting any official score of TOEFL-PBT (paper-based test), TOEFL-iBT (internet-based test), TOEFL iBT® Home Edition, TOEIC Listening & Reading Test (open test) issued by ETS, or IELTS (academic module). The official score of TOEFL-ITP (Institutional Testing Program) or TOEFL ITP® Plus for China is also subject to evaluation according to the score of TOEFL-PBT.

Applicants who have submitted any one of TOEFL's official score report, score card, official certificate of TOEIC Listening &Reading Test (open test) or IELTS (academic module) at the time of application can take the foreign language (English) test also, if they wish. In that case, the better result will be used for evaluation.

The official score of TOEFL, TOEIC Listening & Reading Test (open test) or IELTS (academic module) issued by ETS after September 2021 (within three years counting backward from the month of entrance examination) shall be valid. You need to submit the original of the score report, score card, or official certificate. The copy is not acceptable. The original shall be returned with the examination admission ticket.

#### Examples of test score conversions

Conversion of English examination	60	70	80	90	100
TOEFL-PBT, TOEFL ITP, TOEFL ITP® Plus for China	462	487	512	537	561 or more
TOEFL-iBT, TOEFL iBT Home Edition	49	58	66	74	83 or more
TOEIC Listening & Reading Test (open test)	480	552	624	696	762 or more

Conversion of English examination	68	77	87	96	100
IELTS (Academic Module)	4.5	5.0	5.5	6.0	6.5 or more

② Applicants can use any one of English-Japanese dictionary, English-English dictionary or other similar dictionary (excluding electronic dictionary and technical dictionary) at the foreign language (English) test.

#### Oral examination

We may ask foreign applicants some questions about Japanese proficiency at the oral examination.

#### (2) International Student Entrance Exam

#### Foreign language (English) examination

Please refer to (1) (1) and (2)

#### Oral examination

① For applicants with difficulty in coming to Japan for oral examination, we may use the results of the interview on the Internet for evaluation. However, the above shall be applied only in the case where the applicants have submitted any score of TOEFL-PBT (paper-based test), TOEFL-ITP

(Institutional Testing Program), TOEFL ITP® Plus for China, TOEFL-iBT (Internet-based test), TOEFL iBT® Home Edition, TOEIC Listening & Reading Test (open test), or IELTS (academic module).

- ② In principal, the oral examination of the international student entrance examination is held in English. Subsequently, we may ask some questions about Japanese proficiency.
- 3 The examination is held on the same day with the general entrance examination. However, the schedule for the interview on the Internet is determined individually.

#### <Messages about the International Student Entrance Exam>

Contact the supervisor you would like to receive guidance (see pages 39-43) prior to the application and make sure to consult him/her on your research plan after admission. Note that most of the lectures are held in Japanese.

# <Double applications for the international student entrance examination and the general entrance examination>

Not acceptable.

#### 10 Exam Instructions

- (1) The examination admission ticket must be brought with you on the examination day.
- (2) Examinees those who applied for General entrance examination or Examination for working people must enter the prescribed examination room by 8:50 a.m. Examinees those who applied for International Student Entrance Examination must enter the prescribed examination room by 10:30 a.m. Late arrivals for the examination will be accepted to take the examination within 30 minutes after the start of the examination, but the test time shall not be extended.
- (3) No relief measures are taken for any common daily life noises such as test proctor's footsteps, conversation necessary for invigilation, noises of aircraft, ambulance, car, weather and air conditioning, cough, sneeze, sniffing of applicants around you, short sound of mobile phone or watch, and chime from a nearby building.
- (4) Examinees must take all tests on the examination subjects assigned, or he/she will be disqualified.
- (5) You need to bring your lunch on the day of the examination. (There is no restaurant nearby.)
- (6) When a delay occurs on the public transport on the examination day, please contact: Admissions Section, Educational Affairs Office, Administration Division, Showa Campus of Gunma University (TEL. +81-27-220-7797)
- (7) If unexpected incidents (a disaster, an accident, etc.) happen on the day of examination, visit our website (https://www.health.gunma-u.ac.jp/) for your reference. In principle, we will not conduct supplementary examinations.

#### 11 Announcement of Successful Applicants

Letters of acceptance will be mailed to successful applicants on September 27 (Fri.), 2024. At the same time, successful examinee's numbers will be posted on the website of "the Graduate School of Health Sciences, Gunma University" after 10:00 a.m. to the last day for admission procedures. Notice about the announcement of successful applicants will not be posted in Gunma University campus.

Additionally, any inquiries about selection results by telephone will not be accepted.

#### 12 Admission Procedures

The successful applicant is required to read the "admissions guide" enclosed with "the letter of acceptance" carefully and must prepare the (1) fees and documents for the admission procedures, (3) during the period of the admission procedures, and submit them to the (4) place by "mail".

- (1) Fees and documents for admission procedures
  - ① Admission fee: ¥282,000 (JPY 282,000)
    - Notes: (a) Any revisions to the admission fee during enrollment shall be applied.
      - (b) Methods for the payment of the admission fee will be informed separately.
      - (c) The admission fee paid shall not be refunded under any circumstances.
  - 2 Examination admission ticket
  - 3 Any additional documents as instructed in the admissions guide
- (2) Fees after enrollment

Tuition fee: (First-semester) \(\frac{\pma}{2}\)67,900 (JPY 267,900) (Annual tuition fee: \(\frac{\pma}{5}\)35,800 (JPY 535,800))

- Notes: (a) Any revisions to tuition fees during enrollment shall be applied.
  - (b) Methods for the payment of the tuition fee will be informed separately.
  - (c) The tuition fee for the second-semester can be paid at the time of paying the tuition fee for the first-semester, if the successful applicant so wishes.
  - (d) If a person who completes the admission procedures declines the admission by March 31 (Mon.), 2025, the amount equivalent to the tuition fee paid shall be refunded based on his/her request by following the prescribed procedures.

Those who apply for the long-term degree completion (16 of Page 35) only need to pay the admission fee first and each will be noticed about the tuition after fixing its annual fee.

- (3) Period of Admission Procedures
  - O By mail: The necessary documents must arrive at the university no later than October 15 (Tue.), 2024

Note: They will be regarded as declining the admission if the admission procedures are not completed by the above deadline.

(4) Mailing Address

Admissions Section, Educational Affairs Office, Administration Division, Showa Campus of Gunma University, 3-39-22 Showa-machi, Maebashi City, Gunma 371-8511, JAPAN (The third floor of Common Building)

(5) Regarding the obtaining of "Certificate of Eligibility (COE)"

Those who do not have a Status of Residence are required to obtain a Certificate of Eligibility (CoE). It may take I - 2 months to issue the certificate after application. Please check "在留資格の取得について (About obtaining a Status of Residence)" on the university website (URL/QR code below) in advance, prepare the necessary documents and submit them along with your enrollment procedures. If you are unable to obtain the documents required for a Status of Residence in time, please be sure to complete other enrollment procedures during the period or the enrollment procedure and notify us of the progress of your CoE at that time.

URL: https://www.gunma-u.ac.jp/interactional The password is "gunma8510".



#### 13 Additional admission

When the number of enrolled students who have completed the school registration by October 15 (Tue.), 2024 is lower than the number to be admitted, we may fill the enrollment capacity by granting the additional admission. Students granted the additional admission will be informed after 10:00 a.m. (Japan time) on October 16 (Wed.), 2024 by e-mail stated on the application.

#### 14 Exemption and Postponement of Admission Fee and Tuition Fee Payment

The admission fee or the tuition fee may be waived for admitted students who have difficulty paying due to special circumstances.

Additionally, the collection of the admission fee or tuition fee can be postponed for a certain period for students who have difficulty paying by the specified deadline.

Inquiries:

Education and Student Support Section, Educational Affairs Office, Administration Division, Showa Campus of Gunma University TEL. +81-27-220-7796

Gunma University has a system of exemption from admission fees or tuition fees for the prominent students with excellent results of the entrance examination and the academic performance based on the recommendation of each graduate schools and educational organizations.

Inquiries:

Student Life Section, Student Support Office, Educational Division, Aramaki Campus of Gunma University TEL +81-27-220-7136

#### 15 Scholarship

Student loan is available by Japan Student Services Organization (JASSO) for a person who has difficulty in paying the tuition fee, and who has great academic performance and excellent character.

Additionally, graduate scholarship system of Japan Student Services Organization includes Postentry Applications (system to apply for scholarship after enrollment) and Prior Applications (system to make a reservation for applying for scholarship before enrollment). Those who wish to apply for the Prior Application are able to apply it before the announcement of entrance examination result, but should make an inquiry below by the end of the September as there is a requirement period.

Inquiries:

Education and Student Support Section, Educational Affairs Office, Administration Division, Showa Campus of Gunma University TEL. +81-27-220-7792

#### 16 Special measures for educational method

We offer the day and evening courses system for students who have passed the entrance examination for working people, and those in employment who have passed the general entrance examination, if they wish.

Under the system, education is provided at night (from 6:00 p.m. to 9:10 p.m.), on Saturdays, Sundays and national holidays and during summer or other vacation period.

#### 17 System for long-term degree completion

The system allows particular students such as students in employment who have difficulty completing the regular course within the formally-stated period of study (2 years for master's course) to extend the study period so that they can take and complete the courses systematically over the said period.

Students who would like to use the system need to consult with the supervisor and apply within the application period.

- (1) Eligible students
  - 1) Students in employment (or to be employed) who have difficulty sparing time to study or to take lessons due to business assignment,
  - 2) Students who have difficulty sparing time to study or to take lessons due to household duties, childcare and/or nursing care,
  - 3) Besides these, students who have reasons the Graduate School of Health Sciences approves for application of the said system.

(2) Long-term study period

The period adding one year or two years to the formally-stated period of study (but the school days should not exceed twice as long as the said period of study).

(3) Tuition fee

The annual tuition fee for the long-term study period is the amount obtained by multiplying the number of years equivalent to the number of the formally-stated period of study (two years) to the prescribed annual tuition fee (JPY 535,800) and then being divided by the number of course term given for a long-term student.

(4) Application period

Scheduled from February 19 (Wed.) to March 7 (Fri.), 2025.

- (5) Documents to be submitted
  - 1) Application form for the system for long-term degree completion
  - 2) Curriculum/study plan under the system for long-term degree completion
  - 3) Certificate of enrollment required for a student in employment
  - 4) Other documents required by the Graduate School of Health Sciences Refer to the guideline enclosed with the letter of acceptance for details.
- (6) Inquiries:

Graduate Student Section, Educational Affairs Office, Showa Campus, Gunma University TEL. +81-27-220-7804

#### 18 Information disclosure about entrance examination

The information about entrance examination will be disclosed as follows.

(1) Disclosure on the website

The numbers of applicants, examinees, successful examinees and enrolled students, the number of enrolled students by gender and the highest total score of enrolled students in essay and foreign language tests.

When disclosure of the highest total score may lead to identification of a specific individual, the information will not be provided.

Release date: May 7 (Wed.), 2025.

(2) Total scores of an examinee's essay and foreign language tests are disclosed on demand from the examinee in writing

Disclosure application period: From May 7 (Wed.) to May 31 (Sat.), 2025.

(3) Inquiries:

Admissions Section, Educational Affairs Office, Administration Division, Showa Campus of Gunma University

TEL. +81-27-220-7797

#### 19 Protection of the Personal Information of Applicants for Admission.

Gunma University will acquire personal information about applicants through the application documents submitted and personal information about examinees by carrying out the entrance examination; However, the personal information described above will be used only for the following operations, based on the "Act on the Protection of Personal Information Held by National University Corporation Gunma University".

- (1) For operations (including subordinate operations, such as statistical treatment) concerning the selection of newly enrolled students.
- (2) For operations concerning the student advisory function, the student support, and tuition fee collection after enrollment, as newly enrolled students' data for those who complete the admission procedures.
- (3) For operations (including the improvement of entrance examination, research and analysis of

applicants trend, and making various statistical materials) concerning the entrance examination, education and research, student supports, and other things related university management.

On the announcement of result of investigative research using the personal information, we process all personal data to be unable to identify the individual.

In addition, our university may outsource some operations above to an external company after making the contract concerning the appropriate handling of personal information.

#### GUNMA UNIVERSITY

How to make Payment of Examination Fee at Convenience Store or by Credit Card

Now you can transfer funds to pay for your entrance examination - 24 hours a day - from your nearest Lawson, Ministop, FamilyMart, Seven-Eleven or Credit Card.

# Advance Web Application

## Visit the payment site homepage from your computer or cell phone at:



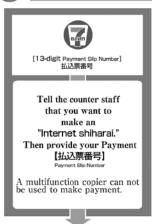
# https://e-shiharai.net/

- \*You can not correct or cancel anything once your credit card payment has been made. Please check all your information carefully before you confirm the application.
- \*If you input the wrong information when trying to obtain your application number, please start again from the beginning and make your payment.

  If you are not able to make the required payment before the due date you will receive this deadline upon completing the online application, all the information you had input will be canceled automatically.

## Convenience Store Payment

#### Credit Card Payment



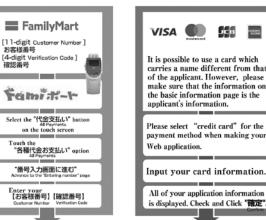




平成●年度別指大学●●月

coppi, FamiPort, or K-Station issues a funds transfer receipt. You will need to take this to the cash register within 30 minutes and make the actual

Receive an Application Fee Statement. Detach the Certificate of Payment (receipt) portion



Payment has been completed. Prease write down "受付番号" Please print out your "収納証明書"

## 3 Application

## (Paying at Convenience Store)

Affix the receipt portion to "The Certificate of Payment"

in the designated location.



\*When attaching the certificate of payment, be sure to use glue which is suitable for use with thermal paper and pressure-sensitive paper. Please check the glue label.

nt at Convenience Store, it is not

## (Paying by Credit Card)

After making your payment, please make sure you have access to a printer with paper(A4).

Access "申込内容照会"(Inquiry) at e-shiharai.net.

Please [1. Check your card.][2. Input Receipt Number.] 「3. Input your Birth Date.(YYYY/MM/DD)」, and click "照会する".

Then all of your application information is displayed. Click Blue-button "証明書を発行する".

Affix the cutting portion of "収納証明書"(The Certificate of Payment) in the designated location

Enclose in an envelope with all other necessary application documents.



In the case that you have made your payment using a credit card, it is not necessary to enclose a bank receipt of any kind.

- During payment periods and application periods mentioned in the application documents, you can make a payment anytime. Please confirm from application documents and complete payment in time for the application period.
- On the last date of the payment period, the web application will be closed at 2:30pm, and the final deadline for the information terminal at convenience stores (Loppi, Fami Port, or K Station) will be at 3pm.
- O Your inquiry about the payment of the entrance examination fee is not able to be handled at the convenience store. For further information, please check our website.
- ●Please note that refund is not possible once you have made a payment of Entrance examination fee.
- A fee is added to Examination fee. For further info, please visit our website.
- •Please directly contact the credit card company if your card is not accepted.
- •It will be announced on our website if either the convenience stores which handle payments or the methods of payment, are changed.

#### The Outline of The Graduate School of Health Sciences

#### 1 Unit, educational and research field

Research Field Unit	Nureing		Rehabilitation
Unit of Fundamental	Fundamental Nursing	Basic Laboratory	Fundamental Rehabilitation
Health Sciences		Sciences	Sciences
Unit of Applied Health	Applied Clinical	Applied Laboratory	Applied Rehabilitation
Sciences	Nursing	Sciences	Sciences
Unit of International	International/	Global/Community	International/Community Health Rehabilitation Sciences
and Community Health	Community Health	Health Laboratory	
Sciences	Nursing	Sciences	

#### 2 Course for Certified Nurse Specialist (CNS)

Our graduate school is a certified educational institution which students can get qualification in the fields of cancer nursing, gerontological nursing, chronic care nursing and maternal nursing to take the CNS test.

In the CNS course, students need to complete six to ten credits in the clinical training. They also need to complete 38 credits in cancer nursing and gerontological nursing. The chronic care nursing and maternal nursing field are now change its course requirements from the year of 2020, in which students need to complete 38 credits.

See the website of the Japanese Nursing Association (https://www.nurse.or.jp) for CNS.

(Note) A person who desires to take this course should consult his/her Academic Adviser and submit the application.

#### 3 The Cancer Professionals Training Course

This training has three courses (1. Multidisciplinary Collaboration to Support Cancer Treatment, 2. Promotion of Cancer Data Science, 3. Cancer Treatment Innovation) to cultivate human resources specialized cancer medical services meeting multiple needs.

(Note) A person who desires to take the course should consult with Academic Advisers of Cancer or Pediatric Nursing prior to application.

#### 4 Clinical Research Coordinator (CRC) administrator course

The course aims to educate "clinical research professionals" with advanced knowledge and skills required for clinical researches to implement and lead a high-quality clinical research. Students who would like to take the course need to consult with the advisor.

\* See the brochure of our Graduate School of Health Sciences for requirements for completion, career options of those who complete graduate school and subjects.

## Supervisors and their main contents of research (Master's program)

OContact Information:

· TEL:+81-27-220-Ext. · E-mail: Add "gunma-u.ac.jp" after @ mark of the email addresses listed below. Please make sure to contact a supervisor you would like to receive guidance prior to your application.

Unit of Fundamental Health Sciences

Research Field   Special Research   Contact Information		Contact Information	Main contents of research
	Research on Fundamental	Atsushi Ozawa Ext. 8659 E-mail ozawaa@	Analysis of molecular mechanism of hereditary cancers or metabolic disorders     Study on management of hereditary disease patients and their families     Study on long-term management of patients with chronic diseases
Fundamental Nursing	Nursing	Hiroko Jouboshi Ext. 8906 E-mail hiroko-jo@	<ul> <li>① Verification of effectiveness of nursing intervention</li> <li>② Clinical judgment of nurses</li> <li>③ Nursing Education</li> <li>④ Experience and feelings of patients with chronic diseases</li> </ul>
	Research on Nursing Administration	Hiromi Onbe Ext. 8038 E-mail sanaki@	Research on the career development for nurses in diversity     Research on the work environment and labor management for productivity improvement of nurses     Research on the competency of ward nurses
	Research on Molecular Information Analytical Chemistry	Hiroshi Ohnishi Ext. 8978 E-mail ohnishih@	① Research on the brain immune system ② Research on the molecular mechanisms of cellular stress response ③ Research on brain aging
Basic Laboratory Sciences		Kenji Tago Ext. 8935 E-mail ktago @	Research on the oncogenic signaling pathway regulated by Ras small GTPase     Research on the G protein signaling pathways related to the onset of several diseases including cancer, heart disease and diabetes     Research on the tumor suppressor-regulated signaling pathways and their biological functions
		Takayuki Shibata Ext. 8977 E-mail tshibata@	Development of a test method for the evaluation of a risk of side effects by anticancer drugs     Synthesis of functional fluorescent dyes and their application to bioimaging     Development of sensitive detection methods for biomolecules     Design, synthesis and biological evaluation of chemically-modified artificial nucleic acids
Fundamental Rehabilitation Sciences	Rehabilitation Fundamental Ext. 8944		<ol> <li>Research on pathophysiological analysis of inflammatory respiratory diseases and evaluation of the effect by rehabilitation using exhaled breath gas.</li> <li>Physiological evaluation of the effect by rehabilitation against respiratory diseases.</li> <li>Study for the effect of omega-3 fatty acid-derived lipid mediators on inflammatory respiratory diseases.</li> </ol>

Supervisor marked with \*\* will be expected to retire on March 31, 2027.

## Unit of Fundamental Health Sciences

Research Field	Special Research	Contact Information	Main contents of research	
	Research on Fundamental Physical Therapy	Takehiko Yamaji ** Ext. 8948 E-mail tyamaji@	<ul> <li>① Biosignal Processing</li> <li>② Human Engineering Ergonomics</li> <li>③ Sports Movement</li> <li>④ The community-based integated care system</li> </ul>	
Sciences	Research on	Shinichi Mitsui Ext. 8950 E-mail smitsui@	<ol> <li>Biological research on positive effects of pair bonding on the prevention and recovery from psychoneurological disorders.</li> <li>Research on neurological functions of a protease, the loss of which function causes intellectual disability.</li> <li>Biological research on the positive effects of familial bonding on rehabilitation outcome.</li> </ol>	
	Fundamental Occupational Therapy	Bumsuk Lee Ext. 8954 E-mail leebumsuk@	(1) Kinetic/kinematic analysis of upper extremity function     (2) Effects of Occupational Therapy in stroke patients     (3) Effects of Occupational Therapy in patients with spatial neglect     (4) Quantitative analysis of physical activity and sleep quality using actigraphy	
		Yukio Fujita Ext. 8975 E-mail yfujita@		Neuropathology of neurodegenerative diseases     Gait analysis in neuromuscular disease

Unit of Applied Health Sciences

Research Field	Special Research	Contact Information	Main contents of research
		Michiyo Oka Ext. 8926 E-mail michiyooka@	<ol> <li>Self-management among people with chronic illness</li> <li>Chronic illness nursing</li> <li>Patient education</li> <li>Nursing specialty in chronic illness</li> </ol>
	Resarch on Chronic Care (themed research **)	Yoshio Ohyama Ext. 8932 E-mail ohyamay@	<ol> <li>Diabetes mellitus (education, prevention, intervention)</li> <li>Clinical nutrition of diabetes mellitus, hypertension and dyslipidemia</li> <li>Patient-centered care for people with several chronic diseases</li> </ol>
		Satsuki Takahashi Ext. 8819 E-mail satsukit @	Development and evaluation of patient education using ICT     Research on chronic kidney disease nursing     Research on chronic care nursing
	Resarch on Cancer	Yuka Kondo ** Ext. 8982 E-mail yukondo@	Research on symptom relief for cancer patients     Research on intervention of relaxation method for cancer patients     Research on the development of palliative care for cancer patients and their families
	Nursing (themed research **)	Ayumi Kyota Ext. 8930 E-mail akyota @	<ol> <li>Research on palliative care for terminally ill cancer patients</li> <li>Research on palliative care for cancer patients in the treatment stage</li> <li>Research on family nursing care for cancer patients</li> </ol>
Applied Clinical Nursing	Research on Psychiatric Nursing	Hiroko Kondo Ext. 8984 E-mail hirokok@	<ol> <li>Research on communication skills</li> <li>Research on psychiatric nursing practice</li> <li>Research on mental health and self-compassion</li> <li>Research on the recovery for people with mental disorders</li> </ol>
	Research on Midwifery & Women's Health (themed research **)	Hiromitsu Shinozaki Ext. 8970 E-mail h_shinozaki@	Research on Smoking Cessation Support     Research on Women's Health and Perinatal Medicine     Research on Human Resource Development in Perinatal Medical Care     Research on Nutrition Management and Nutrition Support
		Yoko Arai Ext. 8914 E-mail yk-arai@	Research on perinatal mental health     Research on family nursing     Research on high-risk maternal and child nursing
		Kyoko Kunikiyo Ext. 8956 E-mail kunikiyo@	<ol> <li>Research on perinatal mental health</li> <li>Research on the development of midwifery care</li> <li>Research on education of midwives</li> </ol>
	Research on Pediatric Nursing	Shiomi Kanaizumi Ext. 8957 E-mail kanaizumi@	<ol> <li>Home health care for children with chronic disease/disabilities</li> <li>Nursing intervention in transition-to-home care for children</li> <li>Daily life and developmental support for hospitalized children</li> </ol>
	3	Takatoshi Makino Ext. 8775 E-mail tmakino@	Study on fatherfood     Study on stress for children with chronic disease     Study on the development of nursing performance with collaborative practice
Applied Laboratory Sciences	Research on Physiological Information Sciences	Kazuhiro Nakamura Ext. 8943 E-mail knakamur@	Exploration of treatment of neurodegeneration

<sup>\*\*</sup>The research with the mark is for students who select a project study in the CNS course. Supervisor marked with \*\* will be expected to retire on March 31, 2027.

## Unit of Applied Health Sciences

Research Field	Special Research	Contact Information	Main contents of research
	Research on Physiological Information Sciences	Hiroki Matsui Ext. 8973 E-mail hmatsui@	<ol> <li>Effects of qualitative control of fatty acids on prevention and treatment of lifestyle-related diseases</li> <li>Pathophysiological analysis using animal model of cardiac hypertrophy, atherosclerosis or pulmonary emphysema, etc.</li> <li>Integrated risk assessment by combining physiological function tests with blood and urine tests</li> </ol>
Applied Laboratory Sciences	Research on Histopathology and Cytopathology	Masanao Saio Ext. 8942 E-mail saio@	<ol> <li>Morphological analysis of pathological specimens and cytological specimens for comprehensive understanding of cytopathological findings.</li> <li>Morphological and biological analysis for the mechanism to alter nuclear structure and morphology, especially for tumor cells.</li> <li>Image analysis of histopathological and cytopathological specimens, especially for routinely utilized pathological stainings and immunohistochemistry.</li> </ol>
	Research on Hematology	Takayuki Saitoh Ext. 8938 E-mail tsaitoh@	Molecular biological research on hematological diseases and tumors     Research on DNA repair     Analysis of health science data in collaboration with Gunma Prefecture
Applied Rehabilitation Science	Research on Sports Physical Therapy	Tsuyoshi Tajika Ext. 8945 E-mail tajika@	Ultrasonographic evaluation of musculoskeletal disorder     Epidemiological study of musculoskeletal disorder (Evaluation of risk factors for onset of musculoskeletal disorder)     Multi-faceted evaluation of physical therapy intervention in musculoskeletal disorder
		Takumi Kobayashi Ext. 8972 Email kobatakku@	Pathology of musculoskeletal and sports diseases     Development of physiotherapy assessment and intervention for musculoskeletal and sports diseases     Devising prevention methods for musculoskeletal and sports diseases
	Research on Applied Occupation Therapy	Kazuki Hirao Ext. 8952 E-mail kazuki.hirao@	Study on the development of interventions for people with mental illnesses and those with predisease

Unit of International and Community Health Sciences

Research Field	Special research	Contact Information	Main contents of research
	Research on Community Health Nursing	Yumi Sato Ext. 8989 E-mail satoy@	Studies on the activities and evaluations of public health nurses in the local government     Studies on the competences and career developments of public health nurses     Studies on care management and care system structure in the community
	INUISHING	Mai Ishikawa Ext. 8927 E-mail mishikaw@	<ol> <li>Role and function of public health nurses and characteristics of public health nursing practices</li> <li>Health promotion for community residents</li> <li>Health crisis management</li> </ol>
	Research on Home Care Nursing	Mitsuko Ushikubo * Ext. 8987 E-mail ushi2@	<ul> <li>① Advance care planning</li> <li>② Discharge planning and community collaboration</li> <li>③ Home care support system</li> <li>④ Palliative care for non-cancer patients</li> </ul>
International/ Community Health Nursing	Research on Gerontological Nursing	Yoko Uchida Ext. 8931 E-mail yuchida@	Development of evaluation systems based on outcome for gerontological nursing (Dementia care, EOLC, The Holistic BPSD Care System®)     Development of EOLC system to enhance decision making of local residents.     Research on evidence and engineering in gerontological nursing
	(themed research **)	Mio Ito Ext. 8976 E-mail mioito@	Research on care methods and living environments to reduce challenging behaviors and to improve wellbeing for persons with dementia     Development of education and training methods to improve challenging behaviors in persons with dementia
	Research on Chronic Disease Epidemiology	Shino Oba Ext. 8917 E-mail oba@	<ol> <li>Chronic disease epidemiology</li> <li>Development of questionnaires for use in public health</li> <li>Knowledge of disease risk factors and behavior modification</li> </ol>
	Research on International Nursing	Hiromi Tsujimura Ext. 8928 E-mail tujimura@	Health and health literacy for foreign residents in Japan     Nursing care and client understanding based on cultural and regional characteristics     Studies of nursing technology and nursing education in developing countries
Global Community	Research on	Fuyuki Tokumasu Ext. 8915 E-mail ftokumasu@	Lipid metabolism in protozoan parasites (Plasmodium and Trypanosoma spp.)     Biophysics on lipid membranes     Molecular and cell biological studies with high-resolution live imaging
Health Laboratory Sciences	Epidemiology and Public Health Sciences	Akira Toyomura Ext. 8919 E-mail toyomura@	Neuroscience study on human brain using electroencephalogram (EEG) and magnetic resonance imaging (MRI)     Study on the neural mechanism of stuttering     Study on motor control of speech, upper and lower limbs
International/ Community	Research on International/ Community Health Physical Therapy	Tetsuya Yamagami Ext. 8799 E-mail yamagami@	<ol> <li>Rehabilitation for elderly people with dementia</li> <li>Preventive long-term care and health promotion</li> <li>Community-based rehabilitation</li> <li>Interaction between environment and daily life function</li> </ol>
Health Rehabilitation Sciences	Research on International/ Community Health Occupational Therapy	Senichiro Kikuchi Ext. 8939 E-mail senichiro@	Studies on cognitive function by using fNIRS (functional Near Infra-Red Spectroscopy) in the person who have psychiatric problems and healthy volunteers.

<sup>\*\*</sup>The research with the mark is for students who select a project study in the CNS course. Supervisor marked with \* will be expected to retire on March 31, 2026.

## Access to Gunma University (Showa Campus)

#### **○** Address

Gunma University Course of Medical Sciences in Graduate School of Health Sciences 3-39-22 Showa-machi, Maebashi City, Gunma 371-8511, Japan TEL. +81-27-220-7797 (Admissions Section, Educational Affairs Office)

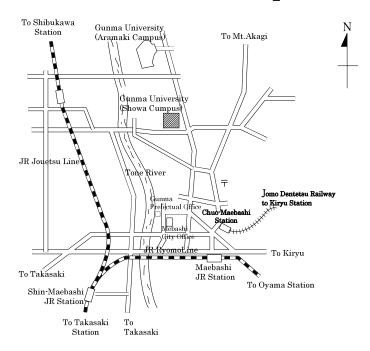
### O Public Transportation

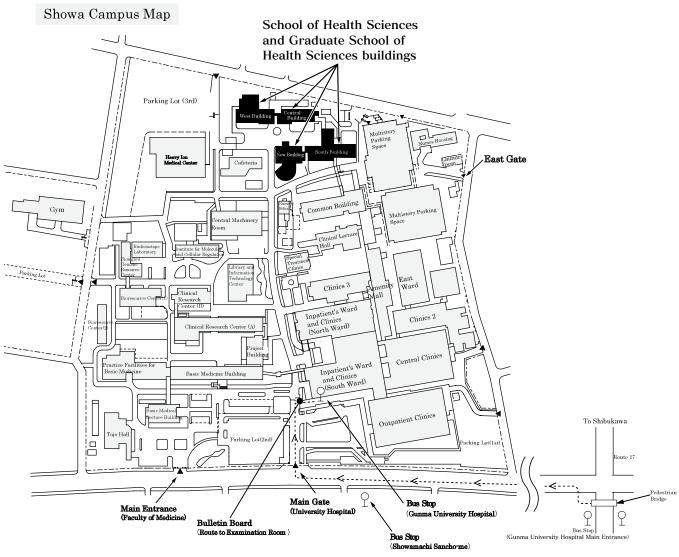
Bus Stop	(boarding)	Distination	Bus Stop (getting off)	Time required	Notes
		<ul> <li>Bound for Gunma University Hospital</li> <li>Bound for Aramaki Campus via Gunma University Hospital (including via Nankitsudanchi)</li> </ul>	Gundai Byouin	about 15min	Kan-etsu Transportation
JR Ryomo Line Maebashi station, North Exit	Bus Stop 2	Bound for Shibukawa station (including via Gunma University Aramaki Campus)     Shibukawa City Circular Bus bound for Shibukawa station (via Gunma University Aramaki Campus)     Bound for Gunma Children's Medical Center (including via Gunma University Aramaki Campus)	Gundai Byouin Iriguchi	about 13min by bus and 6min by walk	
JR Jouetsu Line front of Shibukawa Station		· Bound for Maebashi station (including Shibukawa City Circular Bus, via Gunma University Aramaki Campus)	Gundai Byouin Iriguchi	about 30min by bus and 6min by walk	

<sup>\*</sup> There is no public transport from JR Gunmasouja Station and JR Shinmaebashi Station.

X Please arrive at your examination place with time to spare at the specified time, after checking the latest information.

# [Location Map]





出願書類 Application Forms

# 2025年4月入学群馬大学大学院保健学研究科保健学専攻博士前期課程(修士課程)入学願書

(Form-1)

様式 1

April Admission for 2025 Gunma University The Graduate School of Health Sciences Master's Program Application Form

入試区分 (どちらかに○印をつけてください。) Test type (Circle either of the right box)		设入 試・社 for working po				受験番号 Examinee's number	*	
フリガナ Pronunciation in katakana 氏名 Name					- 性別 Gender	男 · Male	女 Female	写 真 Photo 1 たて4cmよこ3cm、上半身脱
生 年 月 日 Date of Birth	西暦 A.D.	年 Year	月 Month	日 Day	年齢 Age		歳 Years old	帽、正面向、出願前3か月 以内に単身で撮影したもの。 2 写真の裏面に氏名を記入し てから、貼ってください。
志望ユニット、教育研究分野 特別研究担当、教員名 Preferred unit, study and research field, supervisor's name	希望するコー		けてください)	Preferr 使)、 General, gerontolog Profession	ed course (N CRC administrate	Make sure to cir or training course, CN and conditions, women's	cle) S course (cancer,	1) 4cm in height and 3cm in width, upper body without a cap/hat, face front, taken alone within three months prior to application. 2) Write your name on the back of the photo before pasting.
本人の住所(入試に関する 確実な連絡先を記入) Examinee's address (Fill in the exact address for receipt of the test information)	₸	-			TEL 携帯 <sup>Mobile</sup> E-mail	<del>-</del> -	-	国籍(外国籍の方のみ記入) Nationality
本人以外の入試に関す	氏 名 Name			続柄 Relationship		TEL	_	_
る連絡先(家族等) Contact address of a person other than the examinee (e.g. family) for the information on the entrance examination	住 所 Address	〒 -	-	Relationship				
田夕人子寺 (出願資格に 該当する出身 大学・学部名 (2)大 等を記入) Graduating school (Fill in the names of your university and faculty falling under the	学以外の機関で spective) degree h i 暦 D. 記(1)、(2) 以外 rson other than the abov	Nat 年 月 Year Month の学位取得(見え older at an educations 年 月 Year Month の者 (入学資格	み)者 授与機linstitution other tha 審査を受け出願資	Private ( 力 Un 関名称 an university		Fac 学位の Institution name 学士 bachelo 君、専修学校修	e of degree ( or 下 了(見込み)者	字科 卒業 Graduated 学科 卒業見込み Dept Expected to graduate 取得 O学位 取得見込み degree 字業・修了 special training school Graduated/completed 车業修列込み Expected to graduate/completed
勤務先名 Place of employment		Tear Month					職 名 Job title	Expected to graduate/ completed
勤務先所在地 〒 Office location	_					TEL	_	_
群馬大学医学部 Present student ID number if								
※職歴欄は直近のもの		屋	歴	ersonal reco	事 ds	項		
学 华 Year		日~ 年 Pay Year	月 Month	日 Day				高等学校 High school
歴 年 Year	月	日~ 年 Pay Year	月 Month	日 Day				23.00
Aca 年	月	日~ 年	月	日 Day				
年 Year 年 Year 年 Year 年	月	日~ 年	Month 月	日				
で Year で 年	月	Pay Year 日~ 年	Month 月	Day i				
ords Year 年		Day Year 日~ 年	Month 月	Day :				
Year 蜂 年		Day Year 日~ 年	Month 月	Day :				
職 Year 年	Month D	Day Year 日~ 年	Month 月	Day ¦				
Work 年	Month D	日 Pay Year 日~ 年	Month 月	Day :				
g Year	Month D	ay Year	Month	Day				
Year	Month D	日~ 年 Pay Year	月 Month	日¦ Day¦				
TOEFL等の英語検定ス 上記で「有 YES」と回		se of English test 从国語 (萬語) 言			ES·無 NO			
エ記で「有 YES」と回行 If you selected "YES" の 注)「無 NO」を選択した *You cannot take the E	n the above colu 上場合、出願後の	umn, would you li の変更は認められ	ke to take the Ex			(English) * held	by Gunma Uni	versity?

- [記入上の注意]

  1 必要事項は、黒又は青のボールペンを用いて楷書で正確に記入してください。

  2 就職している者は、勤務先を履歴事項欄に記入してください。

  3 希望するコース欄はあくまでも現在の希望を伺うものであり、実際に受講するコースになるとは限りません。

  4 住所欄は、通知・照会等を確実に受けることができる場所を記入してください。

さい。 5 ※印欄は記入しないでください。 外国の学校を卒業又は卒業見込みの者は、裏面(2/2)の履歴書も記入してく ださい。
※両面印刷してください。

#### [Instructions]

- A form must be filled out completely using a black or blue ballpoint pen and in standard style.
- An applicant in employment needs to write the place of employment on the personal record column. The preferred course column on the form is just to ask your current preference and is no guarantee of the course you will actually take.
- You need to fill in the address you can receive notifications or inquiries for sure on the address column.
- 5 Don't fill in the columns with the mark \*\*
- Applicants who graduated or will graduate from a foreign school need to complete the resume on the reverse side (2/2).

  \*\*Duplex printing required.

# 歴 書 (CURRICULUM VITAE) 外国の学校を卒業又は卒業見込みの者のみ記入

The person who graduated or will graduate from a school in foreign countries.

Educational background (学歴)

	Name and Address of School (学校名及び所在地)	Year and Month of Entrance and Completion (入学及び卒業年月	Duration of Attendances (修学年数)	Diploma or Degree awarded, Major Subject, Skipped years/levels (学位・資格、専門科目、 飛び級の状況)
Elementary Education (初等教育)	Name (学校名)	From (入学)	Years (年)	
Elementary School (小学校)	Address (所在地)	To (卒業)	and months (月)	
Secondary Education (中等教育)	Name (学校名)	From (入学)	Years (年)	
Lower Secondary School (中学校)	Address (所在地)	To (卒業)	and months (月)	
Upper Secondary School	Name (学校名)	From (入学)	Years (年)	
(高校)	Address (所在地)	To (卒業)	and months (月)	
Higher Education (高等教育)	Name (学校名)	From (入学)	Years (年)	*-1
Undergraduate Level (大学)	Address (所在地)	To (卒業)	and months (月)	
Graduate Level	Name (学校名)	From (入学)	Years (年)	
(大学院)	Address (所在地)	To (卒業)	and months (月)	
	Total years of schooling mentioned above (以上を通算した全学校教育修学年数) As of April 1, 2025 (2025年4月1日現在)		Years (年)	months (月)

Employment Record. Begin with the most recent one, if applicable (職歴)

Name and Address of Employer (勤務先及び所在地)	Period of Employment (在職期間)	Position (役職名)	Type of Work (職務内容)
	From		
	То		
	From		
	То		

*	: If the	blank spaces	s above are not su	fficient for the in	tormation require	ed, please attach	a separate sheet.
	((注)	上欄に書き切	Jれない場合には	、適当な別紙に記	己入して添付する	ごを。)	•

- Notes: 1. Exclude kindergarten education or nursery school. (幼稚園・保育所教育は含まれない。)
  - 2. Preparatory education for university admission is included in upper secondary school. (いわゆる「大学予備教育」は中等教育に含まれる。)
  - 3. If the applicant has passed the university entrance qualification examination, indicate this in the blank with \*-1. (「大学入学資格試験」に合格している場合には、その旨を\*-1欄に記入すること。)
  - 4. Any school years or levels skipped should be indicated in the fourth column (Diploma or Degree awarded, Major Subject, Skipped years and levels). (Example: Graduated from high school in two years, etc.)

(いわゆる	「飛び級」	をしてい	る場合には、	その旨を該当す	る教育課程の	「学位・	資格、	専門科目、	飛び級の状況」	欄に記載する	ること。
(例:高校	3年次を飛	む級によ	り短期卒業))								


日付 (Date)	出願者名前(Name)
	出願者署名(Signature)

# 2025年4月入学群馬大学大学院保健学研究科保健学専攻(修士課程) 志 願 理 由 書

April Admission for 2025 Gunma University The Graduate School of Health Sciences, Master's Program Application Form Statement of Purpose

※欄は記入しないでください Do not fill in the "※box."

フ	リガ	ナ	受験番号	Examinee's Number
氏		名	*	
	Name			



# 2025年4月入学群馬大学大学院保健学研究科保健学専攻博士前期課程(修士課程)

April Admission for 2025 Gunma University The Graduate School of Health Sciences, Master's Program Application Form

一般入試〉 社会人入試 留学生入試	受験票
For general For working people	Examination Admission ticket
For international students	
(注) 志望する選	抜を○で囲んでください。
(Note) Circle the tes	st of your choice

受験番号 Examinee's number	*	[受験上の注意] 1 受験者は本受験票を携帯してください。 2 当日は、試験開始30分前までに試験室に入室してください。 3 試験室では、受験番号と同じ番号の席に着席し、受験票
フリガナ Pronunciation in katakana 氏 名 Name		を机右上隅に置いてください。 4 試験開始30分以内の遅刻は認めますが、試験時間の延長は認めません。 5 課せられた所定の試験科目等は、全て受験しないと失格となります。 6 受験の際は、昼食を持参してください。
志望する ユニット Preferred unit		[Instructions] 1. Bring this ticket with you. 2. Enter the examination room at least 30 minutes before the examination starts.
志望する 教育研究 分 野 Preferred study field		<ol> <li>Take a seat of the same number with your examinee's number and place the ticket on the upper-right corner of the desk.</li> <li>Late arrival not later than 30 minutes after the examination starts is allowed but the test time will not be extended.</li> <li>Take all examination subjects required not to fail.</li> <li>Bring your lunch on the day of the examination.</li> </ol>

(注) ※印欄は記入しないでください。 (Note) Don't fill in the columns with the mark \*\*

様式 4 (Form-4)

## 2025年4月入学群馬大学大学院保健学研究科 保健学専攻博士前期課程(修士課程)

April Admission for 2025 Gunma University The Graduate School of Health Sciences, Master's Program Application Form

一般入試	1
社会人入試	
<b>留学生入試</b>	J
For general	'n
For working people	- 1-
I of working beoble	- 1

照合票

Photograph Verification Card

【For international students 】 (注)志望する選抜を○で囲んでください。 (Note) Circle the test of your choice

受験番号 Examinees number	*	写 真 Photo	1	たて4cmよこ3cm、 上半身脱帽、正面 向、出願前3か月 以内に単身で撮影
フリガナ Pronunciation in katakana				したもの。
氏 名 Name		(全体にのりをつ けて貼ってくだ	2	写真の裏面に氏名 を記入してから、 貼ってください。
志望する ユニット Preferred unit		さい。) (Stick the photo by spreading paste all	1	4cm in height and 3cm in width, upper body without a cap/ hat, face front taken alone within three
志望する 教育研究 分 野 Preferred study field		over the surface)	2	months prior to application.  Write your name on the back of the photo before pasting.

(注) ※印欄は記入しないでください。 (Note) Don't fill in the columns with the mark \*\*

2025 年 4 月入学群馬大学大学院保健学研究科博士前期課程(修士課程) April Admission for 2025 Gunma University The Graduate School of Health Sciences Master's Program

# 希望する研究の概要

Applicant's study plan

受験番号 ※ Examinee's number

氏 名 Name	志 望! ユニット! Preferred unit!	志望教育 研究分野 Preferred study field
	指導希望教員との事前連絡 Contact the supervisor prior to application	指導希望教員
	(いずれかに○をつけてください Please make circle) 済・未 Yes / No	Supervisor's name

- (注) 1 本用紙の表面に記入してください(裏面には記入しないでください)。
  - パソコンで作成したものを枠内に貼付可。 入学後に行いたい研究内容の概要を、希望する教育研
  - 2 入学後に行いたい研究内容の概要を、希望する教育研究分野の教員(16頁~20頁参照)と相談の上、記入してください。
  - 3 ※印欄は記入しないでください。

- (Note) 1 Write the outline on the front side of this form (not on the back side). You can paste the outline created by a personal computer within the frame border.
  - 2 Consult with the supervisor of your preferred study field (see pages 40-44) in advance and write the outline of your preferred study.
  - 3 Don't fill in the columns with the mark\*

受験番号 ※
--------

# 2025年4月入学群馬大学大学院保健学研究科保健学専攻博士前期課程(修士課程) 検定料収納証明書貼付台紙

- 1. コンビニエンスストアでの支払い
- 2. クレジットカードでの支払い

## 『検定料収納証明書』 貼付欄

出願時において国費外国人留学生(日本政府) である者

(該当者は○をつけてください。**検定料は不要です。**)

東日本大震災及び風水害等の災害の罹災者(検 定料免除申請者)である者

(該当者は○をつけてください。**検定料は不要です。**)

3. 海外からFlywireでの支払い

## 振込証明貼付欄

こに貼付する

- ◆次のいずれかの方法により支払ってください。
- 1. コンビニエンスストアでの支払い (パソコンやスマートフォン等のある環境で御利用ください)
  - (1) 14頁「群馬大学大学院検定料払込方法」を参照の上、支払ってください。なお、支払手数料は支払人の負担となりますので、留意してください。
  - (2) 支払後、レジにて受け取った「入学検定料・選考料 取扱明細書」の「収納証明書」部分を切り取り、本台紙の所定の欄に貼り付けてください。
  - (3) 支払期間 <u>2024年7月16日(火)から8月1日(木)15時まで(「Webサイトでの申込み」は、支払期間終了30</u>分前まで)
- 2. クレジットカードでの支払い(パソコンやスマートフォン等、プリンタのある環境で御利用ください)
- (1) 14頁「群馬大学大学院検定料払込方法」を参照の上、支払ってください。なお、支払手数料は支払人の負担となりますので、留意してください。
- (2) 支払後、「入学検定料・選考料 取扱明細書」を印刷し、「収納証明書」部分を切り取り、本台紙の所定の欄に貼り付けてください。
- (3) 支払期間 2024年7月16日 (火) から8月1日 (木) 15時まで
- (注) ※印欄は記入しないでください。

# April Admission for 2025 Gunma University The Graduate School of Health Sciences Master's Program Application Form Sheet for Certificate of Examination Fee Payment

1. Payment at Convenience Store	3. Online payment from abroad
2. Payment by Credit card	
Certificate of Payment  Please paste "Certificate of Payment" above.	Payment Reciept
If you are receiving the Japanese Government (MEXT) Scholarship at the time of application, the examination fee payment is not required. Please submit the document certifying that you are the recipient of the scholarship.	
I am receiving the Japanese Government (MEXT) Scholarship at the time of application. (Fill in a circle in the square. The recipient of the scholarship doesn't have to pay the examination fee.)	Please paste "A Copy of
I am the sufferer from Great East Japan earthquake and applying for exemption of the examination fee. (Fill in a circle in the square. The applicant doesn't have to pay the examination fee.)	Payment Reciept" here.

Please select one from the following three payment methods.

- 1. Payment at a convenience store (ensure that you have a personal computer or cell phone nearby).
  - (1) Refer to the page 38 when you pay at a convenience store. Payment commissions must be borne by the person who pays the fees.
  - (2) After payment, receive the "Application Fee Statement", detach the "Certificate of Payment" (receipt) portion from it, and paste it on the prescribed place in the "Sheet for Certificate of Transfer Receipt" [Form 6].
  - (3) Payment period: July 16 (Tue.), 2024 to 3:00 p.m. (Japan time) on August 1 (Thu.), 2024. When you make payment via the web site, you have to pay 30 minutes before the end of payment period.
- 2. Payment by credit card (ensure that you have a personal computer or cell phone connected to a printer with A4 paper nearby).
  - (1) Refer to the page 38 when you pay by credit card. Payment commissions must be borne by the person who pays the fees.
  - (2) After payment, print the "Application Fee Statement", detach the "Certificate of Payment" (receipt) portion from it, and paste it on the prescribed place in the "Sheet for Certificate of Transfer Receipt" [Form 6].
  - (3) Payment period: July 16 (Tue.), 2024 to 3:00 p.m. (Japan time) on August 1 (Thu.), 2024.

年月日(Date): 年 月 日 Year Month Day

群馬大学長 殿

To the President of Gunma University

(Pronunciation ) フリガナ (Name) 名 (西暦) 东 月 日生. 満 歳 生年月日 (Date of birth) A.D. Year Month Day vears of age 郵便番号 現住所 (Current address) Zip code 電話番号 (Telephone number)

## 入学資格審査申請書(Application for the screening for admission requirements)

(Mobile phone number)

私は、2025年4月入学群馬大学大学院保健学研究科保健学専 攻博士前期課程(修士課程)の入学試験を受験したいので、下記 により入学資格審査をお願いします。

携帯電話

E-mail

記

1 該当する入学資格審査 次のどちらかの審査に該当するかについて、当

次のどちらかの審査に該当するかについて、当該項目の番号を○で囲んでください。

- (1) 学校教育法(昭和22年法律第26号)第102条第2項の規定により本大学院以外の大学院に入学した者であって、本大学院において、大学院における教育を受けるにふさわしい学力があると認めたもの
- (2) 本大学院において、個別の入学資格審査により、大学を 卒業した者と同等以上の学力があると認めた者で、2025年 3月31日までに22歳に達するもの

2 希望するユニット (

- 3 希望する教育研究分野 ( )
- 4 指導を希望する「特別研究」担当の教員名 (
- 5 添付書類

本申請書に添付した書類について、下記の該当の記号を○ で囲んでください。

(1)上記(1)の該当者

- ア 成績証明書(出身大学(学部)の成績証明書と当該大 学の教育課程が明記されている書類(履修手引等)を 併せて提出のこと)
- イ 在学証明書(在学中の大学院の長が作成したもので、 入学年月日が明記されたもの。なお、大学院を修了又 は退学している者は、入学年月日の明記された書類(出 身大学院の成績証明書等)を提出のこと)
- ウ 研究業績又はその他顕著な業績がある場合は、その業績(論文、学会抄録等)
- エ その他の書類(

#### (2)上記(2)の該当者

- ア 研究歴・就業歴等報告書(本要項添付の用紙(様式8) によります。)
- イ 研究業績又はその他の顕著な業績がある場合は、その 業績(論文、学会抄録等)
- ウ 最終学校(短期大学、専修学校又は各種学校等)の卒 業又は修了証明書
- 工 最終学校(短期大学、専修学校又は各種学校等)の成績証明書
- オ その他の書類(

※両面印刷してください。裏面の履歴事項も記入願います。

Since I would like to take an entrance examination for the Graduate School of Health Science (Master's Program), Gunma University, for April Admission in 2025, I would like to request the screening for admission requirements under the following conditions.

\*\*\*

Circle the applicable number of the items described below.

(1) A person who entered a graduate school other than our Graduate School based on the provisions of Article 102-2 of the School Education Act (Act No. 26 of 1947) and who has been recognized by our Graduate School as having academic abilities appropriate for receiving graduate school education.

(2) A person who has been recognized by our Graduate School as having academic abilities equivalent or superior to a person who has graduated from a university based on the results of individual examination of the applicant's qualifications, and who will be 22 years of age by March 31, 2025.

1 Your preferred unit
( )
2 Your preferred study field
( )
3 Name of the supervisor of the "special study" you would

like to receive guidance
( )

4 Attached documents
Circle the applicable numbers of the documents attached

to this application.
(1) Applicants falling under the above (1):

(a) Academic transcript issued by an applicant's graduating university (faculty) together with some documents specifying academic programs of the school such as a list of courses.

(b) Certificate of enrollment with the date of admission and issued by president of the graduate school you are attending. An applicant who have completed or withdrawn from a graduate school needs to submit a document specifying the date of admission (e.g. academic transcript issued by the graduated school you attended).

(c) Research achievements or other significant achievements, if any (theses, conference abstracts, etc.).

(d) Other documents. ( ).

(2) Applicants falling under the above (2):

- (a) Reports on research history and work history (using Form 8 attached to this guideline).
- (b) Research achievements or other significant achievements, if any (theses, conference abstracts, etc.).
- (c) Proof of graduation from or completion of your highest level of schooling such as college, vocational school or other different types of school.

(d) Academic transcript issued by the applicant's highest level of schooling such as college, vocational school or other different types of school.

(e) Other documents.

\*Duplex printing required.

Please also fill in the personal record on the reverse side.

## 履歴事項 Personal records

		:	学 Nan	校 名 ne of school		正規の修学年数 Number of years of legitimate school attendance	入学・卒 Date of enrollmen	業(修了) t/graduation(	
	初等教育小学校					年	入学 Enrollment	年 Year	月 Month
774	Elementary education Elementary school					Year	卒業 Graduation	年 Year	月 Month
学	中等教育中学校					年	入学 Enrollment	年 Year	月 Month
	Secondary education Junior high school					Year	卒業 Graduation	年 Year	月 Month
歴	高 校					年	入学 Enrollment	年 Year	月 Month
	High school					Year	卒業 Graduation	年 Year	月 Month
(Aca	高等教育大学					年	入学 Enrollment	年 Year	月 Month
dem	Higher education University					Year	卒業 Graduation	年 Year	月 Month
(Academic records)	大学院					年	入学 Enrollment	年 Year	月 Month
cord	Graduate school					Year	修了 Completion	年 Year	月 Month
						年 Year			
						rear			
				計 Total		年 Year			
	期			Total	勤	務	先 等		
		e period				務 e of employmer		•	
	年 Year	月 Month	日 Day						
	年 Year 年	月 <u>Month</u> 月	日 Day 日						
職	Year 年	Month 月	Day 日						
,,,	Year 年	Month 月	Day 日						
	Year 年 Year	Month 月 Month	Day 日 Day						
歴	年 Year	月 Month	日 Day						
_	年 Year	月 Month	日 Day						
$\mathbf{W}$	年 Year 年	月 Month 月	日 Day 日						
/ork	Year	Month	Day						
ork records)	年 Year 年 Year	月 Month 月	Day 日						
cord	年	Month 月	Day 日						
$\mathbf{s}$	Year 年 Year	Month 月 Month	Day 日 Day						
	年 Year	月 Month	日 Day						
	年 Year	月 Month	日 Day						
	年 Year	月 Month	日 Day						
	年 Year	月 Month	日 Day						
医療 qua	年 Year	月 Month	日 Day						
関係(	年 Year	月 Month	日 Day						
and h ions/	年 Year	月 Month	日 Day						
医療関係の資格・免許等 qualifications / licenses)	年 Year	月 Month	H						
care ses)	年	月	Day H						
	Year	Month	Day						

<sup>(</sup>注)学歴は高校入学から記入すること。ただし、外国の学校を卒業又は卒業見込みの者は、小学校入学から記入すること。

<sup>(</sup>Note) Provide the academic records starting with enrollment in a high school. If you are an applicant who graduated or will graduate from a foreign school, start with enrollment in an elementary school.

2025年4月入学群馬大学大学院保健学研究科博士前期課程(修士課程)出願資格審査用For screening of application eligibility to April Admission 2025 Gunma University The Graduate School of Health Sciences (Master's Program) Application Form

年月日(Date): 年 月 日 (Year) (Month) (Day)

## 研究歷 · 就業歷等報告書

Report on Research or Work, etc

国 籍	(Nationality)
氏 名	(Name)
生年月日	(Date of Birth)

下記のとおり研究歴・就業歴等を有することを報告します。

I hereby report that the above person has been engaged in the research or work as follows.

記

在職した機関、部局名及び身分 (Status and Institution he / she belonged to)	
研究・就業等の期間 (Duration of Research or Work, etc)	年 月 日から 年 月 日まで ( 年 か月間) From:to:to:=() (Day) (Month) (Year) (Month) (Year) (Year) (Month)
研究内容又は就業内容等 (Title and Outline of Research or Work, etc) (上記の内容を証明できる書類等 がある場合は、添付すること。) (Attach cerificates, if available)	
指導者の職・氏名 (Name and Position of Advisor)	

(注) 用紙が不足する場合は、複写して使用してください。 Note: Please take copies if you need more space to write.

# Name and Address Cards

- ◎志願者は本票を学生募集要項記載の出願書類と一緒に必ず提出し てください。
- ◎楷書で丁寧に記入してください。

入試に関する確実な受信場所を記入してください。 場所がアパート、団地等の場合は「様方」の欄にアパート、団地名等記入してください。 ※印欄は記入しないでください。

 $\bigcirc$  Applicant must submit these cards with the application documents mentioned in the Admission Guidelines.

©Fill in these cards neatly and in the block style.

Fill in the place for receiving information about the entrance examination without fail.

If the above place indicates a flat or a housing complex, etc., fill in the name of the flat or the housing complex, etc. in the "c/o box". Do not fill in the "\*box."

整理番号 Reference Number ※	左欄に、郵便番号、住所、氏名 を記入してください。 Fill in your address and name in the left column.
様方 c/o 様	
整理番号 Reference Number ※	左欄に、郵便番号、住所、氏名 を記入してください。 Fill in your address and name in the left column.
様方 c/o <b>様</b>	
整理番号 Reference Number ※	左欄に、郵便番号、住所、氏名 を記入してください。 Fill in your address and name in the left column.



周囲は群馬県の象徴である名勝赤城、榛名、妙義の 上毛三山を浮彫りさせて大学を囲み、群馬大学の象 徴としています。

The above design of"大學 (kanji for university, called 'daigaku')"surrounded by the famous picturesque view of three carved mountains which comprise Mt. Akagi, Mt. Haruna, and Mt. Myogi and are called JOMO SANZAN symbolizing Gunma Prefecture is the emblem of Gunma University.